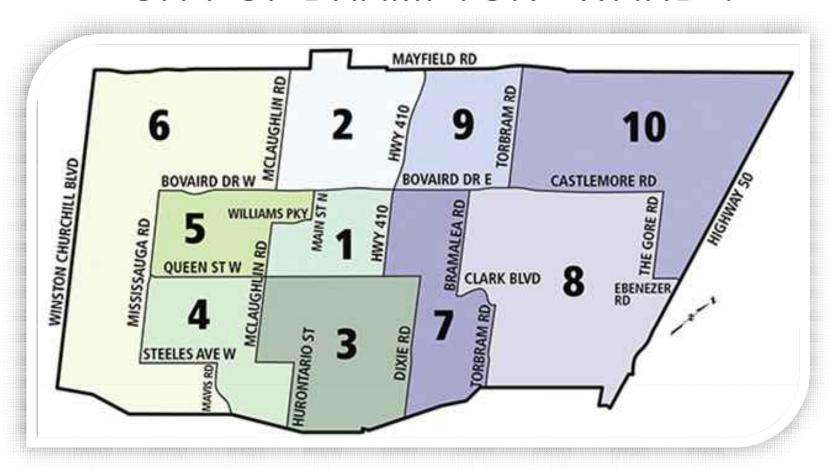




2021 CENSUS PROFILE CITY OF BRAMPTON - WARD 4









WARD HIGHLIGHTS

Population



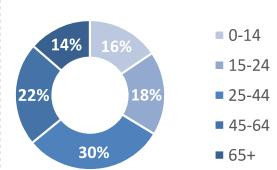
9.69% of total Brampton population

63,6052021
Ward 4
Population

50.0% Females

34.4 50.0% Males

2021 Population by Age Group Ward 4



Percentage of occupied private dwellings Ward 4

48.4%
Single-detached houses

32.5% Apartments

4.8%
Semidetached houses

14.3% Row house

Total population 15 years and over by marital status

52.6%Married



36.1%Single (never

married)



\$39,400

Average employment income in 2020

56.6%

Immigrant

population



\$121,500

Average household income in 2020

72.2%

citizen population

67.7%

Postsecondary certificate, diploma or degree



44.4%

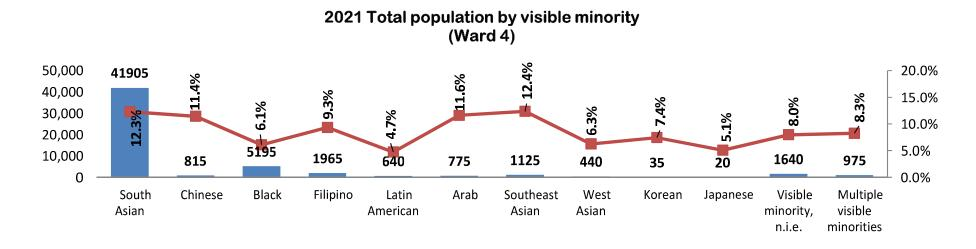
University certificate, diploma or degree at bachelor level or above 16.9%

College, CEGEP or other nonuniversity certificate or diploma





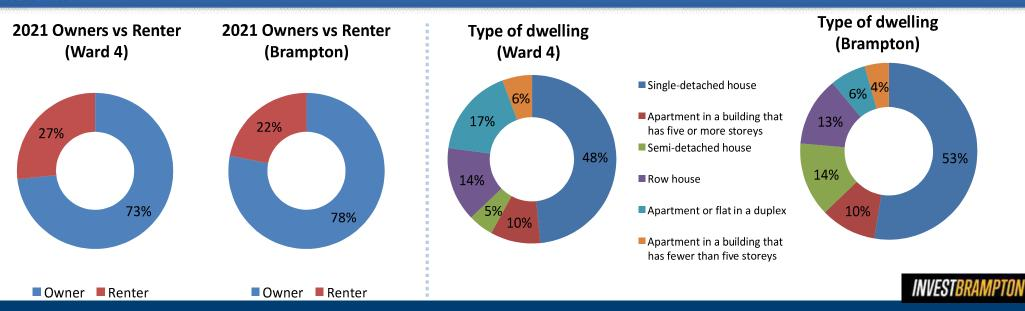
PROFILE OF ETHNO CULTURAL



■ Ward 4

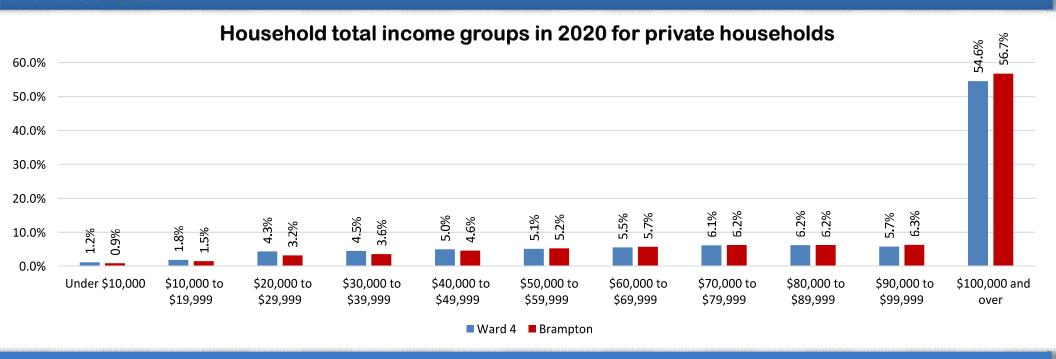
──Share of Brampton

DWELLINGS



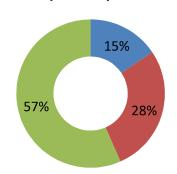



PROFILE OF INCOME



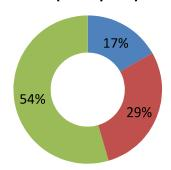
PROFILE OF EDUCATION

2021 Population 15+ years by highest certificate, diploma or degree (Ward 4)





2021 Population 15+ years by highest certificate, diploma or degree (Brampton)







PROFILE OF LABOUR FORCE

Labour Force	Ward 4	Brampton
2021 Total population aged 15 years and over by labour force		
status	52,710	532,540
In the labour force	34,880	355,755
Employed	29,910	308,360
Unemployed	4,975	47,405
Not in the labour force	17,830	176,785
Participation rate (%)	66.2	66.8
Employment rate (%)	56.7	57.9
Unemployment rate (%)	14.3	13.3

2021 Labour Force by Occupation

