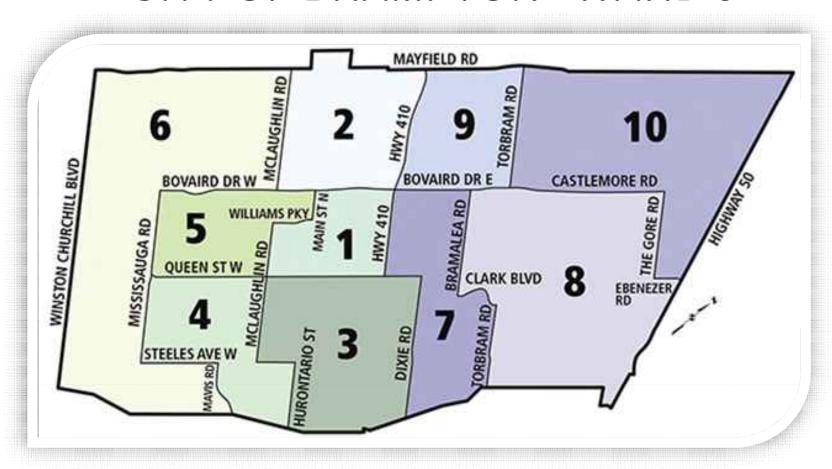




2021 CENSUS PROFILE CITY OF BRAMPTON - WARD 8









WARD HIGHLIGHTS

Population



8.95% of total **Brampton** population

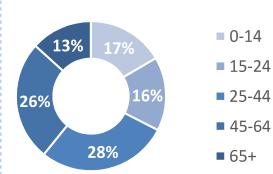
58,740

2021 Ward Population Females

36.8 Median Age 50.0%

50.0% Males

2021 Population by Age **Group Ward 8**



Percentage of occupied private dwellings Ward 8

57.9%

Singledetached houses

14.6%

Apartments

13.7%

Semidetached houses

13.8% Row house

Total population 15 years and over by marital status

> 53.4% Married



33.6%

Single (never married)



\$42,040

Average employment income in 2020

52.7%

Immigrant

population



\$133,200

Average household income in 2020



81.9%

Canadian citizen population 51.1%

Postsecondary certificate, diploma or degree



27.5%

certificate, diploma or degree at bachelor level or above

16.8%

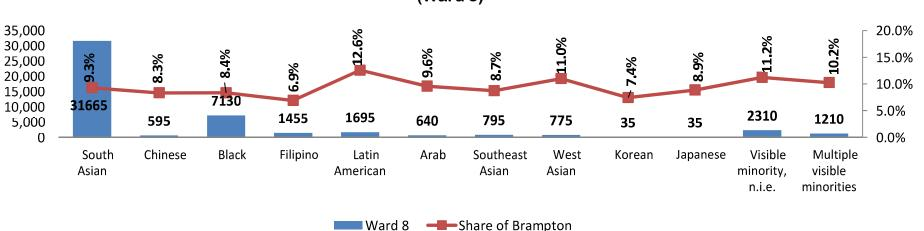
College, CEGEP or other nonuniversity certificate or diploma



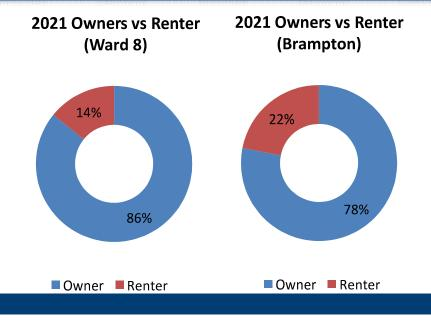


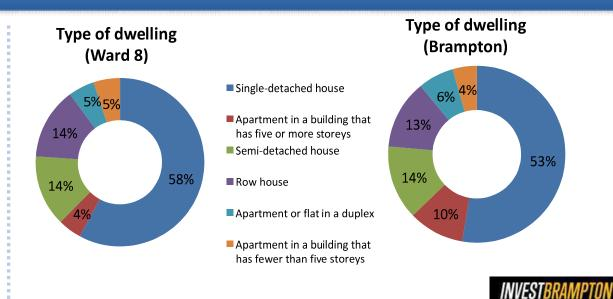
PROFILE OF ETHNO CULTURAL

2021 Total population by visible minority (Ward 8)



DWELLINGS

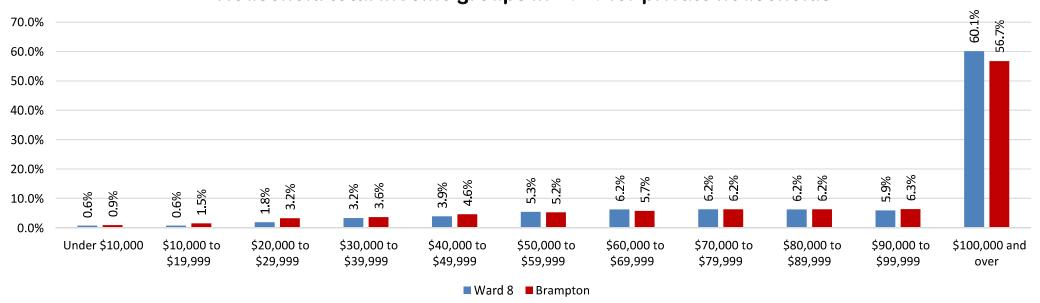






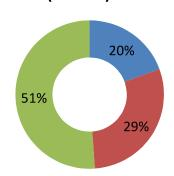
PROFILE OF INCOME


Household total income groups in 2020 for private households



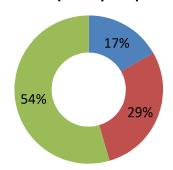
PROFILE OF EDUCATION

2021 Population 15+ years by highest certificate, diploma or degree (Ward 8)





2021 Population 15+ years by highest certificate, diploma or degree (Brampton)







PROFILE OF LABOUR FORCE

Labour Force	Ward 8	Brampton
2021 Total population aged 15 years and over by labour force		
status	48,745	532,540
In the labour force	32,280	355,755
Employed	27,875	308,360
Unemployed	4,405	47,405
Not in the labour force	16,465	176,785
Participation rate (%)	66.2	66.8
Employment rate (%)	57.2	57.9
Unemployment rate (%)	13.6	13.3

2021 Labour Force by Occupation

